TSE: 6594 OTC US: NJDCY https://www.nidec.com/en-Global/

# **Nidec Corporation First Quarter Fiscal 2019 Results**



Three Months Ended June 30, 2019 <IFRS> July 24, 2019







Ni150F Series

Ni100F Series

Ni70F Series

## **Disclaimer Regarding Forward-looking Statements**

These presentation materials and the related discussions contain forward-looking statements including expectations, estimates, projections, plans and strategies. Such forward-looking statements are based on management's targets, assumptions and beliefs in light of the information currently available. Certain risks, uncertainties and other factors could cause actual results to differ materially from those discussed in the forward-looking statements. Such risks and uncertainties include, but are not limited to, changes in customer circumstances and demand, exchange rate fluctuations, and the Nidec Group's ability to design, develop, mass produce and win acceptance of its products and to acquire and successfully integrate companies with complementary technologies and product lines. Please see other disclosure documents filed or published by the Nidec Group companies, including the Japanese securities report, for additional information regarding such risks and uncertainties. Nidec undertakes no obligation to update the forward-looking statements unless required by law.

The first slide features the lineups of the traction motor system named E-Axle which packs a gearbox, inverter and motor into a smaller footprint enclosure. In addition to 150kW model mass-produced since April 2019, the Company has developed 100kW and 70kW models. Without compromising competitive advantages, E-Axle is now available for all vehicle types in the global market.

#### Consolidated Profit/Loss

\*Please refer to Notes on Page 17.



Millions of Yen, except for percentages, EPS, and FX rates	Q1/FY2018	Q1/FY2019	Change	FY2019 Forecast
Net sales	372,223	360,874	-3.0%	1,650,000
Operating profit	45,693	27,959	-38.8%	175,000
Operating profit ratio	12.3%	7.7%	-	10.6%
Profit before income taxes	45,888	31,262	-31.9%	170,000
Profit attributable to owners of the parent	37,287	3,476	-90.7%	135,000
EPS (Yen)	126.06	11.81	-90.6%	458.73
FX rate (Yen/US\$) Average: Term end:	109.07 110.54	109.90 107.79	+0.8% -2.5%	Assumed for Q2 onward: Yen/US\$: 105 Yen/Euro: 125

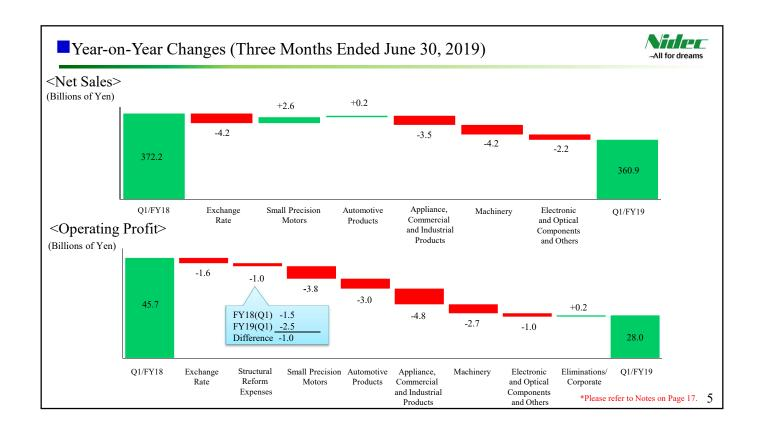
Note: Based on the current forecast of sales volume, every one yen appreciation or depreciation against the U.S. dollar and the euro for FY2019 is estimated to have an annualized impact of 9.0 billion yen and 1.7 billion yen on net sales, respectively, and 1.1 billion yen and 0.4 billion yen on operating profit, respectively.

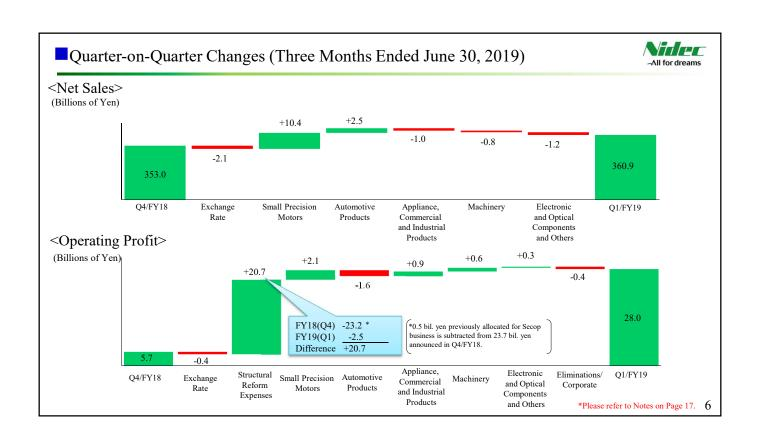
This slide includes forward-looking statements. See Disclaimer on Page 2.

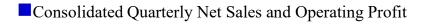
#### Summary of Q1 FY2019



- Net sales decreased by 3% Y/Y. Forecast for 1H and full-year remains unchanged.
- □ Operating profit decreased by 39% Y/Y. Forecast for 1H and full-year remains unchanged.
- ☐ Profit attributable to owners of the parent decreased 91% Y/Y due to loss on the transfer of Secop's refrigeration business worth ¥19.8 billion. Forecast revised downward for 1H, but remains unchanged for full-year FY2019.

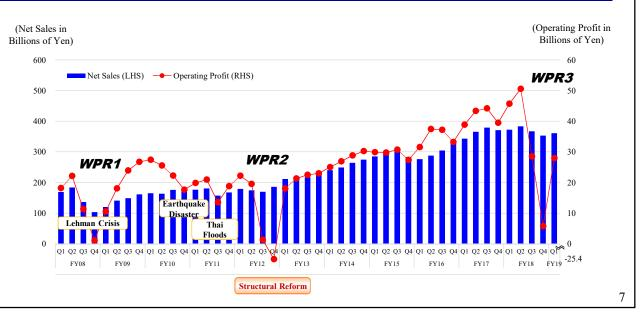








#### Continuing WPR3 cost restructuring and preparing for demand recovery



# Mid-Term Strategic Goal Vision 2020

This section includes forward-looking statements. See Disclaimer on page 2 of this presentation.

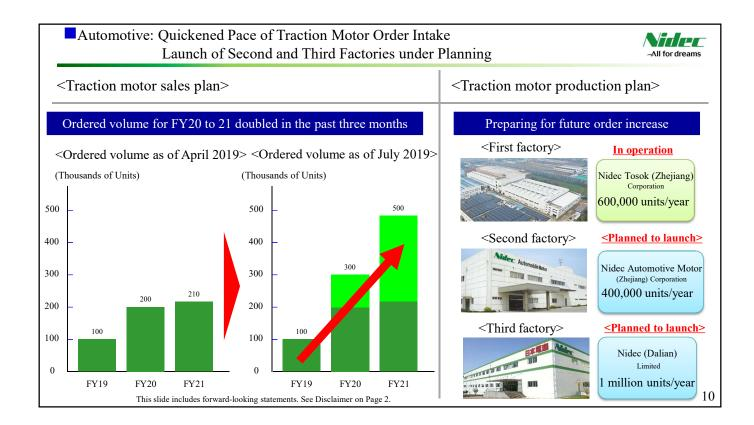


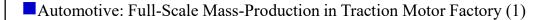
### Continuous pursuit of profit & strong growth

- 1. Target for consolidated net sales: 2 trillion yen (including sales attributable to new M&A of approx. 500 billion yen)
- 2. Sales target for Automotive: 700 billion to 1 trillion yen
- 3. Target for consolidated operating profit ratio: 15%
- 4. Target for ROE: 18% (assuming shareholders' equity ratio of 60%)
- 5. Five regional HQ management units

This slide includes forward-looking statements. See Disclaimer on Page 2.


9







#### World's largest-level traction motor factory got off the ground (four-story, 66,000 square meters)









11

Automotive: Full-Scale Mass-Production in Traction Motor Factory (2)



- -In-house production of main parts
- -Vertically integrated factory for high quality, low cost manufacturing and supply stability

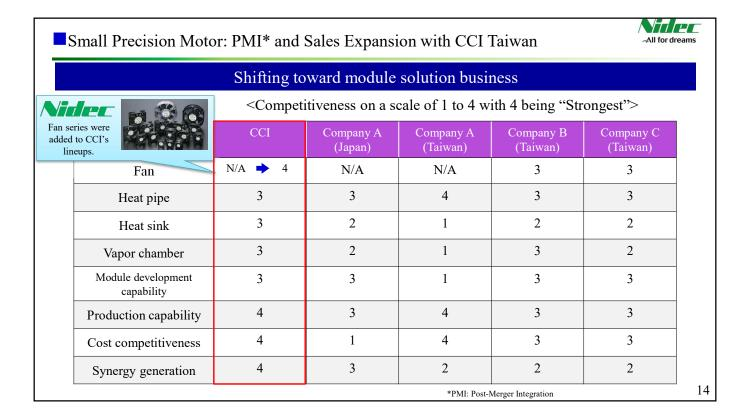


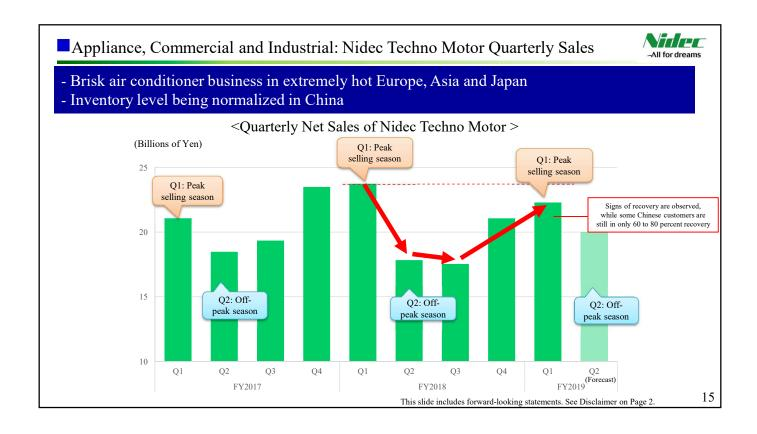


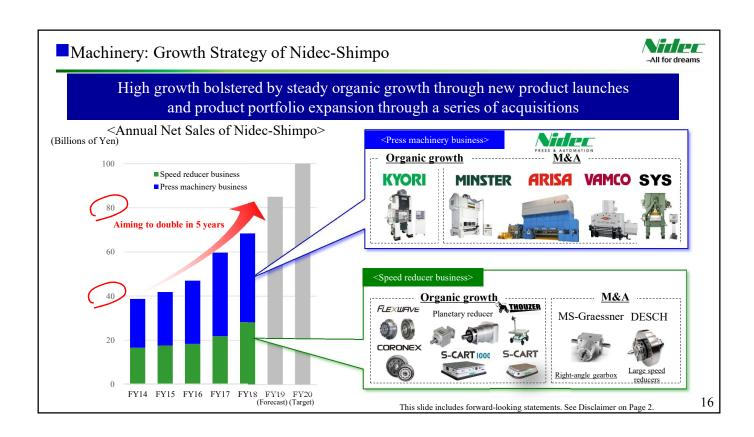




#### **Video** Automotive: ADAS\* Business in Rapid Expansion -All for dreams Increasing order entry of high- to low- end products in the global market Surging orders and inquiries from Japanese, <Sales Target for Nidec Elesys's ADAS\* products> European, American & Chinese OEMs for (Billions of Yen) passenger and commercial vehicles 100 80 ISF Gen2 ADAS-ECU 77G SRR 79G SRR 77G MRR 60 40 20 FY19 FY20 FY22 FY25 \*ADAS: Advanced Driver Assistance Systems (Forecast) (Forecast) (Target) (Target) This slide includes forward-looking statements. See Disclaimer on Page 2.









#### **Nidec IR Contacts**

 Japan
 Tel: +81-75-935-6140
 E-mail: ir@nidec.com

 U.K.
 Tel: +44-207-716-5884
 E-mail: iwai.yuji@nidec.com

 U.S.
 Tel: +1-212-703-7988
 E-mail: nagase.kiyoshi@nidec.com

#### Notes

From the financial reporting for the three month ended June 30, 2019, the Company classifies the refrigeration compressor business of Secop as discontinued operations. As a result, the amounts of net sales, operating profit and profit before income taxes no longer include discontinued operations, presenting only the amounts for continuing operations.

Nidec logo is a registered trademark or a trademark of Nidec Corporation in Japan, the United States and/or certain other countries. "All for dreams" logo is a registered trademark of Nidec Corporation in Japan, and a trademark in the United States and/or certain other countries.

17

## **Appendix**

# Performance Trends & Product Group Overview

