TSE: 6594 OTC US: NJDCY https://www.nidec.com/en/

Nidec Corporation Fiscal 2020 Financial Results

Fiscal Year Ended March 31, 2021 <IFRS>







April 22, 2021

Disclaimer Regarding Forward-looking Statements

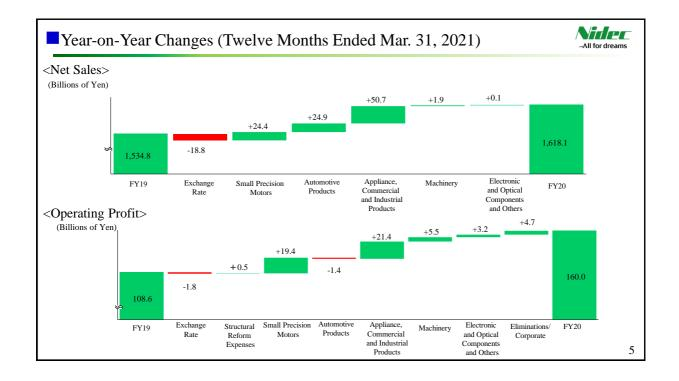
These presentation materials and the related discussions contain forward-looking statements including expectations, estimates, projections, plans and strategies. Such forward-looking statements are based on management's targets, assumptions and beliefs in light of the information currently available. Certain risks, uncertainties and other factors could cause actual results to differ materially from those discussed in the forward-looking statements. Such risks and uncertainties include, but are not limited to, changes in customer circumstances and demand, exchange rate fluctuations, and the Nidec Group's ability to design, develop, mass produce and win acceptance of its products and to acquire and successfully integrate companies with complementary technologies and product lines. Please see other disclosure documents filed or published by the Nidec Group companies, including the Japanese securities report, for additional information regarding such risks and uncertainties. Nidec undertakes no obligation to update the forward-looking statements unless required by law.

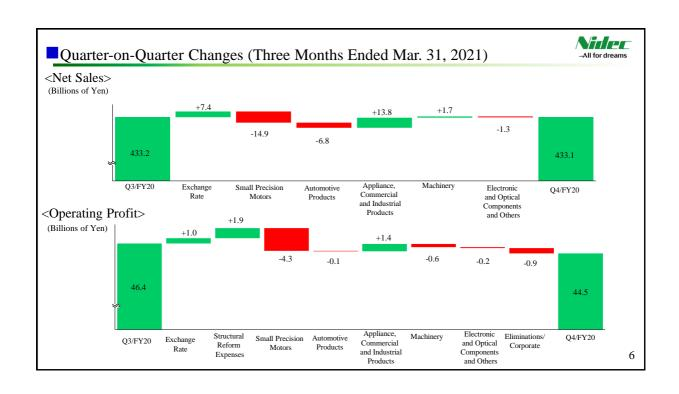
Consolidated Profit/Loss *Adjusted based on the 2-for-1 split implemented as of April 1, 2020, "EPS" and "Dividends" are expressed assuming that the stock split occurred at the beginning of FY2019. -All for drea					
Millions of Yen, except for percentages, EPS, dividends and FX rates	FY2019	FY2020	Change	FY2021 Forecast	
Net sales	1,534,800	1,618,064	+5.4%	1,700,000	
Operating profit	108,558	160,011	+47.4%	180,000	
Operating profit ratio	7.1%	9.9%	-	10.6%	
Profit before income taxes	105,160	152,978	+45.5%	175,000	
Profit attributable to owners of the parent	58,459	121,977	+108.7%	140,000	
EPS (Yen)	99.37	208.25	+109.6%	239.02	
Dividends (Yen)	57.5	60.0	-	60.0	
FX rate (Yen/US\$)				(<assumed fx="" rate=""></assumed>	
Average:	108.74	106.06	-2.5%	Yen/US\$: 105	

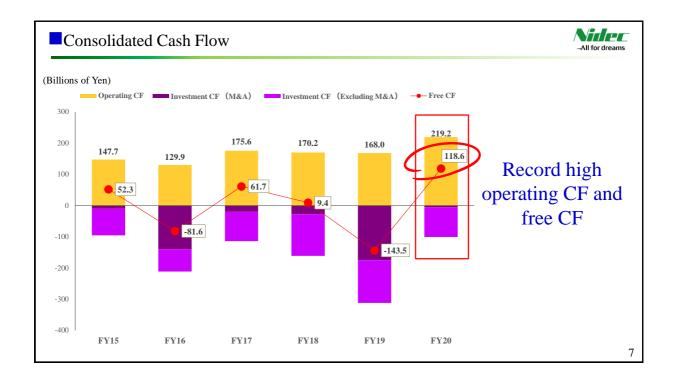
Summary of FY2020

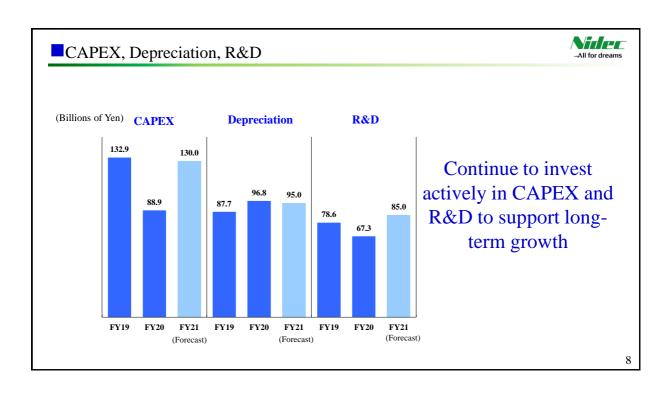


- Net sales stood at a record high of ¥1,618.1 billion, 5.4% higher Y/Y. Operating profit increased 47.4% Y/Y to ¥160.0 billion.
- □ Q4 quarterly operating profit ratio achieved 10.3% due to enhanced profitability through WPR4 program implemented since the start of FY20, and sales recovery. Double-digit operating profit ratio was successfully maintained for three consecutive quarters.
- □ Profit attributable to owners of the parent increased 108.7% Y/Y to ¥122.0 billion.









FY2021 Forecast

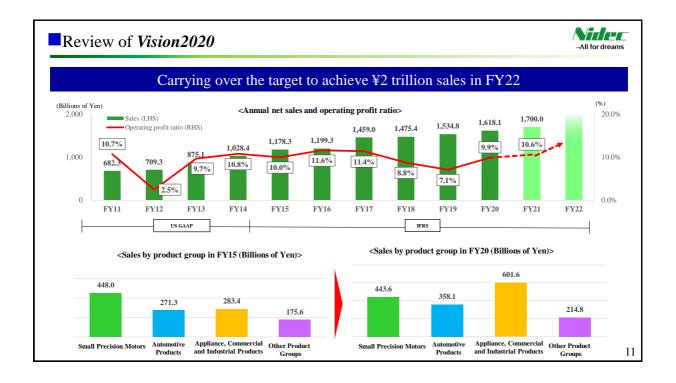


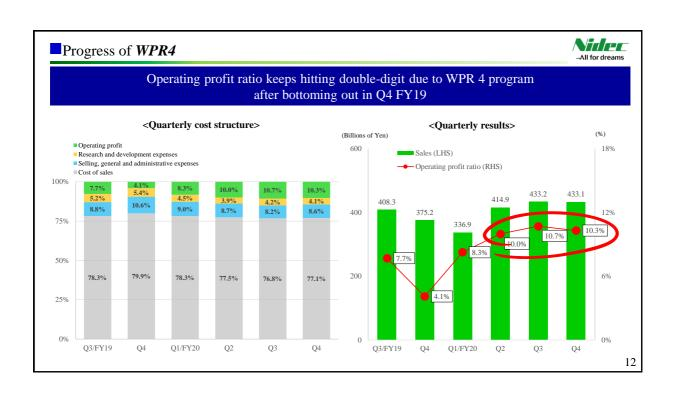
Millions of Yen, except for EPS, dividends and FX rate	1H/FY2021	2H/FY2021	Full-Year
Net sales	800,000	900,000	1,700,000
Operating profit	80,000	100,000	180,000
Operating profit ratio	10.0%	11.1%	10.6%
Profit before income taxes	78,000	97,000	175,000
Profit attributable to owners of the parent	60,000	80,000	140,000
EPS (Yen)	102.44	136.58	239.02
Dividends (Yen)	30.00	30.00	60.00
FX Rate (Yen/US\$) FX Rate (Yen/Euro)	105 117	105 117	105 117

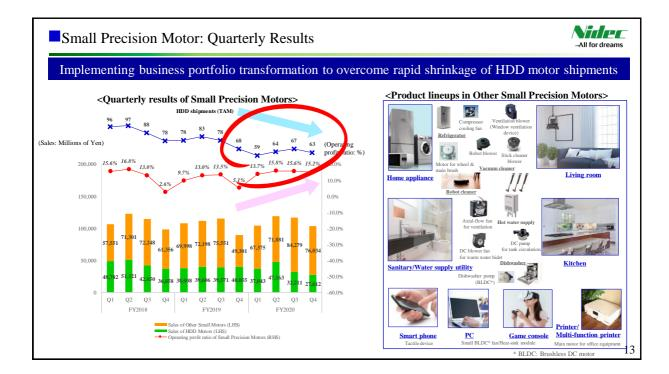
Mid-Term Strategic Goal

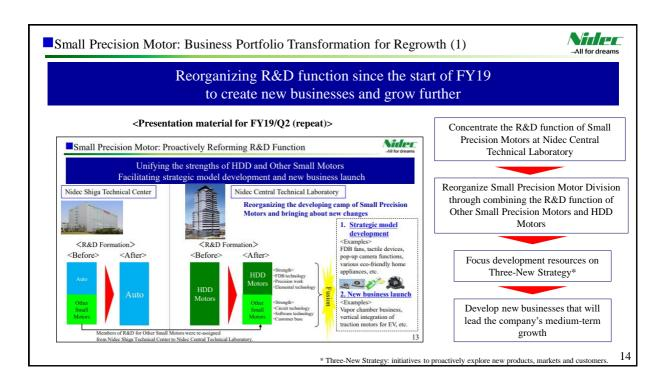
From Vision2020 to Vision2025

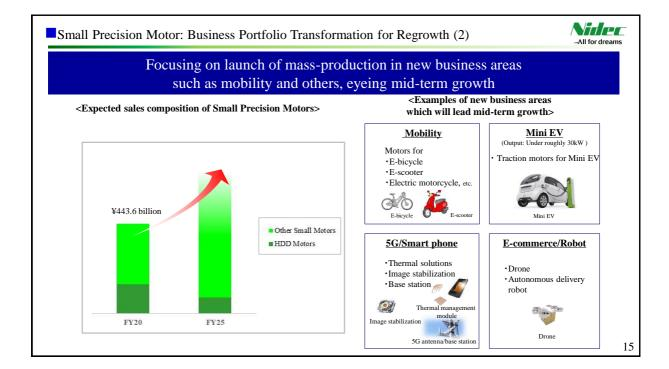
10

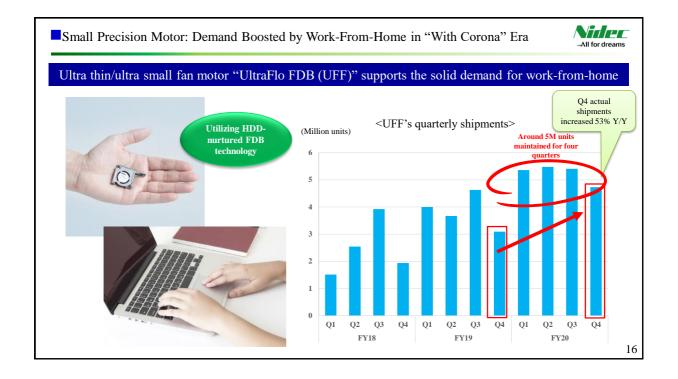


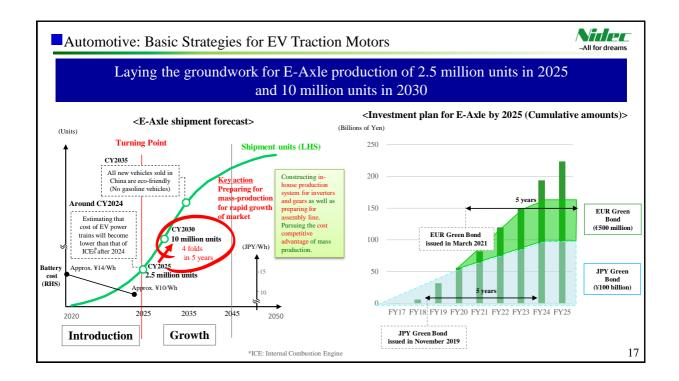


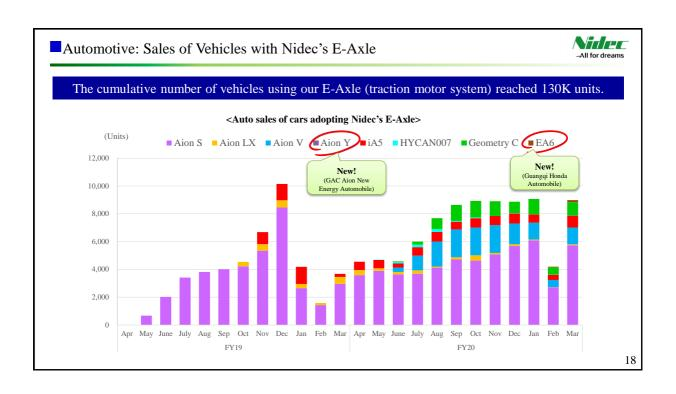


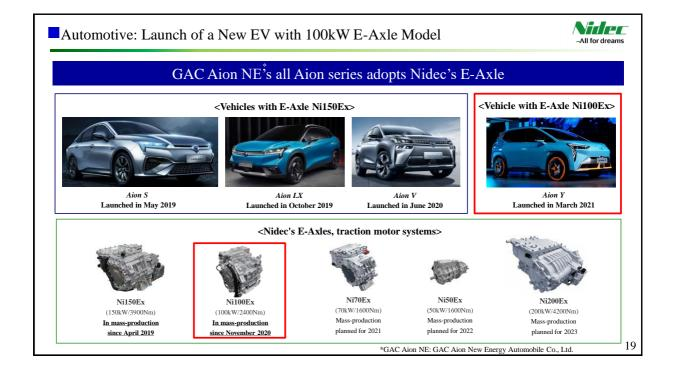


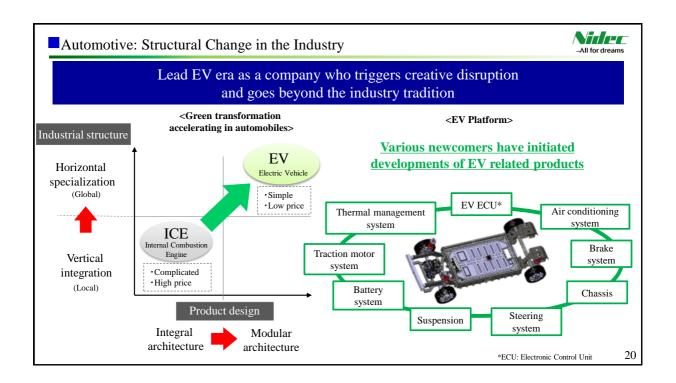


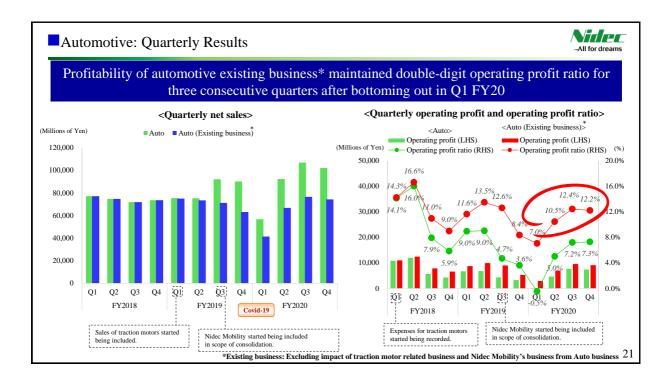


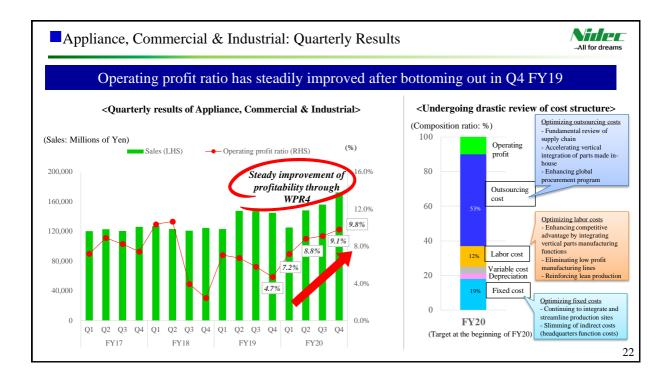












Automotive and Appliance, Commercial & Industrial: Launching Business in Serbia Building new factory in Serbia to consolidate Nidec group's production activities in East European region

1. Outline of the new company and factory in Serbia Nidec Electric Motor Serbia LLC Principal business Manufacturing and sales of automotive motors and related products Construction site The city of Novi Sad (approximately 90km northwest of capital Belgrade) Workforce 1,000 people 59.760m January 22, 2021 Start of September 2021 (plan) Mid-2022 (plan) 2. Outline of Nidec Elesys's new company and factory in Serbia Nidec Elesys Europe LLC Principal business Manufacturing and sales of automotive inverters and ECUs The city of Novi Sad (approximately 90km northwest of capital Belgrade) 36,000mi

January 28, 2021

September 2021 (plan) Mid-2022 (plan)

Foundation

Serbia as the core manufacturing hub in Europe is expected to accommodate more businesses going forward

- Nidec's auto division and multiple subsidiaries plan to launch businesses
- Seeking synergies through a use of common production infrastructure and back-office
- Looking to design and develop products locally (with abundant people in the fields of science and engineering who are fluent in English)



Rendering of the finished new factory, Nidec Electric Motor Serbia

M&A: Mitsubishi Heavy Industries Machine Tool Co., Ltd.



Obtained high technical talents and resources for gears, one of the most important parts of E-Axle

<Outline of Mitsubishi Heavy Industries Machine Tool> <Main products> Company Mitsubishi Heavy Industries Machine Tool Co., Ltd. Headquarter 130, Roku-jizo, Ritto, Shiga, Japan Foundation October 1, 2015 Capital ¥3 billion Kenichi Wakabayashi, President and CEO (with positions Director remaining unchanged after the Stock Acquisition) Production Japan (Ritto, Shiga), USA, China, and India bases A) Design, manufacture, sales and consulting services associated with machine tools, cutting tools, and other Principal related products businesses B) Installation, technical guidance, and after-sales services related to the above products Number of Approximately 1,400 (as of April 2020) employees JPY 40.3 billion (fiscal year ended March 31, 2020) Sales JPY 23.1 billion (estimated, fiscal year ending March 31,



Gear cutting

machine

Precision cutting

Hob

shaper





Gear

shaving

cutter

5-face milling machine

bonding machines





Metal 3D printer Laser product

Laser products/Wafer

Precision position feedback detectors



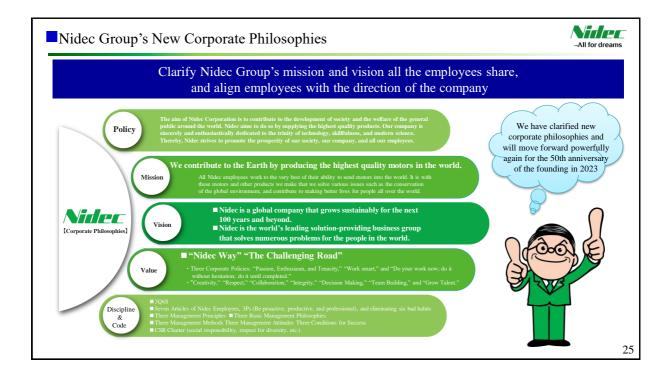


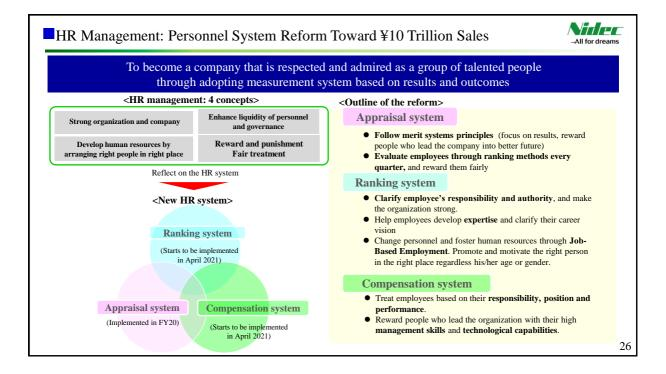






24





ESG: Materiality

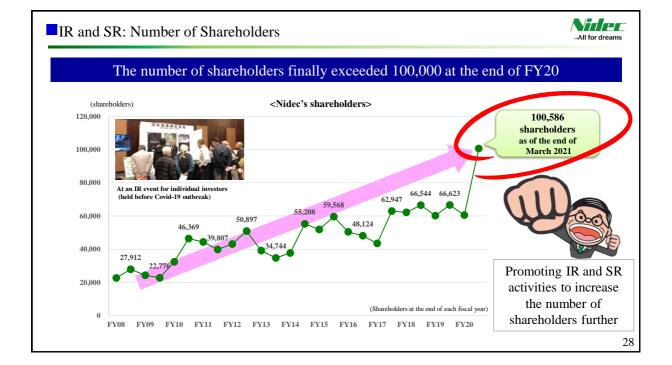


-Identify ESG materiality, and set KPIs on the themes to address -Disclose progress through Integrated Report

<Aims> Identify ESG materiality and classify it into 5 categories (Environment, Quality and Technology, Human Resource, Supply Chain, and Corporate Governance) and into 15 themes. Enhance the possibility of sustainable development of business by incorporating ESG materiality into mid-to-long term goals.

Category	Materiality	Theme (Action Plan)
Environment	Achieve environmental sustainability	Realize a carbon-free society Manage waste and hazardous waste Handle water risks
	Provide products and services adapting to social change	Handle water risks Control product safety and quality
Quality and Technology		5. Respond to changes in the technological environment and the industrial structure
		6. Protect and utilize intellectual properties
Human Resource	Retain and develop diverse talent	7. Maintain and foster globally competitive human resources
		8. Promote diversity
		 Promote occupational safety and health, and health-oriented business management
		10. Respect human rights and follow proper labor practices
Supply Chain	Build an internationally competitive supply chain to solve social issues	11. Sustainable procurement considering environmental and social aspects
Corporate Governance	Create a solid governance system	12. Build a fair, transparent, and highly effective governance system
		13. Follow a thorough compliance with laws and regulations
		14. Build a risk management system
		15. Promote information security measures

27





Nidec IR Contacts

 Japan
 Tel: +81-75-935-6140
 E-mail: ir@nidec.com

 EMEA
 Tel: +31-06-8393-1827
 E-mail: iwai.yuji@nidec.com

 U.S.
 Tel: +1-212-703-7988
 E-mail: nagase.kiyoshi@nidec.com

Nidec logo is a registered trademark or a trademark of Nidec Corporation in Japan, the United States and/or certain other countries. "All for dreams" logo is a registered trademark of Nidec Corporation in Japan, and a trademark in the United States and/or certain other countries.

29

Appendix

Performance Trends & Product Group Overview



